## 702-703 XS-F VALVE WITH SF SWITCH BOX

### **FEATURES**

### **AVAILABLE MODELS**





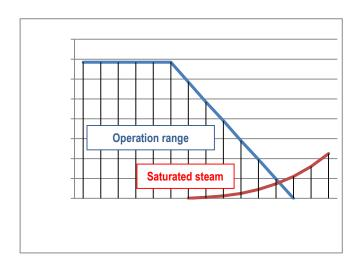






### **LIMITS OF USE**

Fluid pressure: WP	
Fluid temperature: WT°	
Operation under saturated steam	
Ambient temperature	
IP Code	

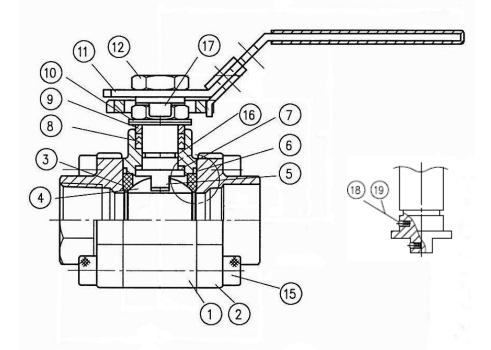




## 702-703 XS-F VALVE WITH SF SWITCH BOX

### **DIRECTIVES AND MANUFACTURING STANDARDS**

OBJECT	Standard	ON	ОВЈЕСТ	Standard



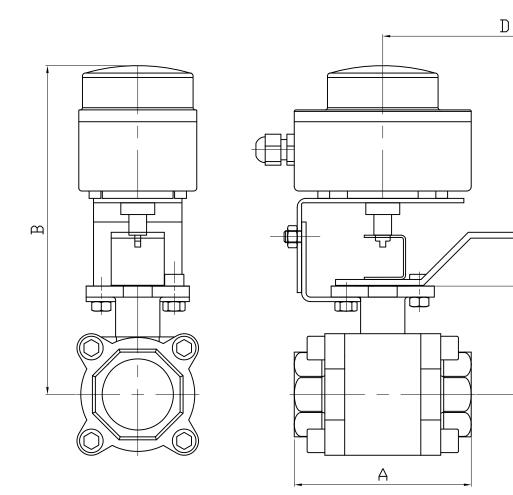
### **CONSTRUCTION**

No.	Name	Steel	Stainless steel	No.	Name	Steel	Stainless steel
1				11			
2				12			
3			•	13			
4				14			
5				15			
6				16			
7				17			
8				18			
9				19			
10							

# **702-703 XS-F VALVE WITH SF SWITCH BOX**

## **DIMENSIONS (mm)**

DN	1/2"	3/4"	1*	1"1/4	1"1/2	2"



DN	1/2"	3/4"	1"	1″1/4	1″1/2	2*
Α	75	80	90	110	120	140
В	211.8	214.3	223.5	228.7	243	252.4
С	42.3	44.8	54	59.2	73.5	82.9
D	110	110	135	135	165	165
KG	2	2.2	2.9	3.7	4.8	7.7

 $\bigcirc$ 

Informations données à titre indicatif et sous réserve de modifications éventuelles data subject to alteration

	Ech: /	Date :13/10/2014	Dessiné par : E.D.	Tolérances générales: +/- 0.2	Modifications	Date	REV.
	ROBINET A TOURNANT SPHERIQUE 703XS "SF"/BALL VALVE 703XS "SF" + BFC/LIMIT SWITCH BOX				Matiére :		
					Poids (Kg) :		
	LAURIDSEN				Traitement : SANS		
					Plan n° Ens	1196	

## **SF-TYPE SOLDO SWITCH BOXES**

## **FEATURES**

### **AVAILABLE MODELS**

ISO 9001

IP	
67	



### **LIMITS OF USE**

Ambient temperature	
IP Code	
SF	

### **MECHANICAL CONNECTION**

Axis dimension	
Attachment	
Stainless steel arches	
for attachment	<del></del>
onto the actuator	



## **ELECTRICAL CONNECTION**

Standard cable inputs	
Optional cable inputs	

#### **CONSTRUCTION**

Casing and lid	
Coating	
Stem	
Dome	



## **SF-TYPE SOLDO SWITCH BOXES**

### **SWITCH DETAILS SF model**

Ref.	Switch	Features		

## **OPTIONS**

## **SF-TYPE SOLDO SWITCH BOXES**

## **DIMENSIONS (mm)**

